

Pizza Pizza Royalty Corp





Royalty Revenues - 2013

6% of System Sales



\$24.5M in Royalty Revenue

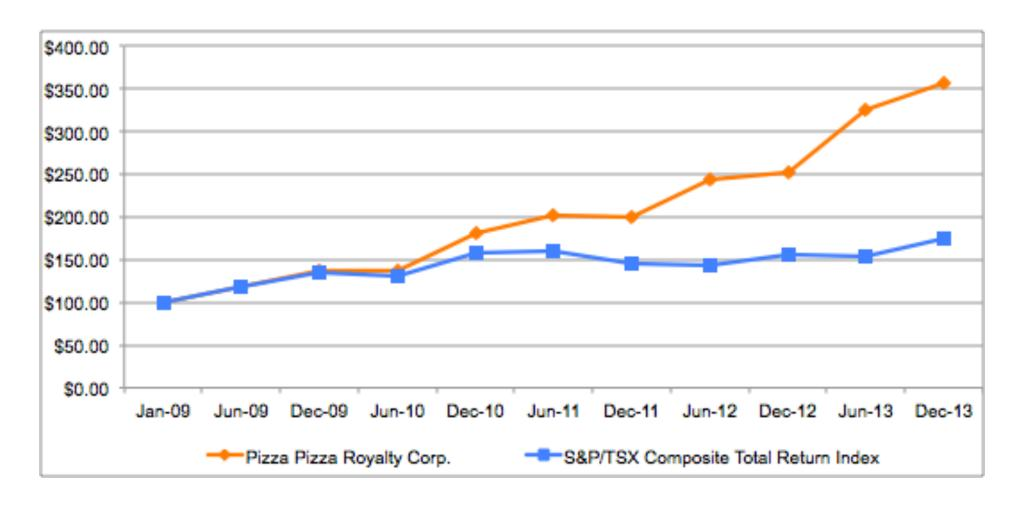
9% of System Sales



\$7.4M in Royalty Revenue

Licence and royalty agreements with Pizza Pizza Limited provide cash flow stability to investors with limited operational risks.

PZA compared to S&P/TSX Composite Total Return Index (\$100 invested for last five years)



\$100 invested in PZA in 2009 would be worth \$350 in 2013, far outpacing the TSX Composite.

Pizza Pizza Limited - Fundamentals

- Canada's #1 pizzeria
- Seasoned management team
- Strong and proven business model
- Powerful brands
- Geographic diversification
- Modernized restaurant chain
- Innovation leader since 1967



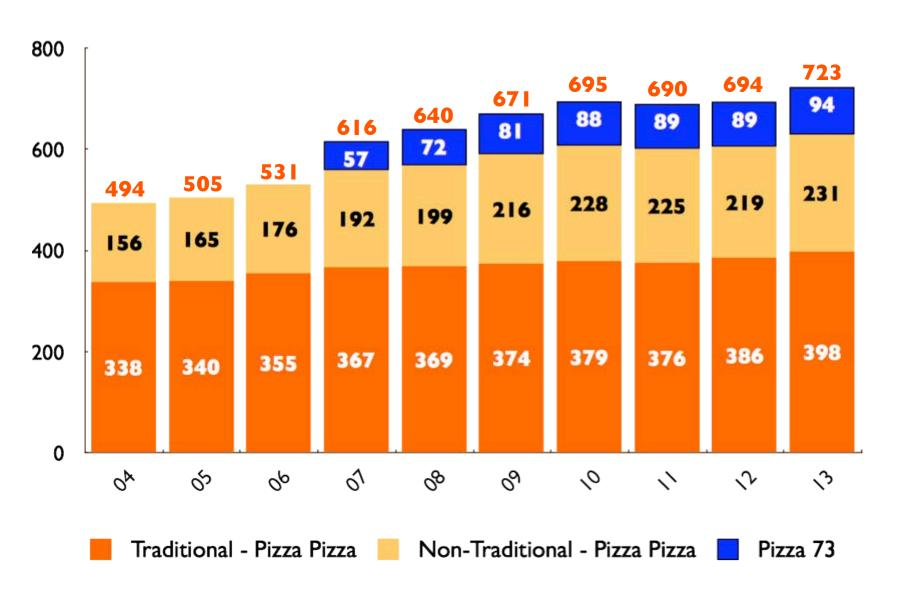


The private operating company pays a monthly royalty for use of trademarks.

Restaurant Success

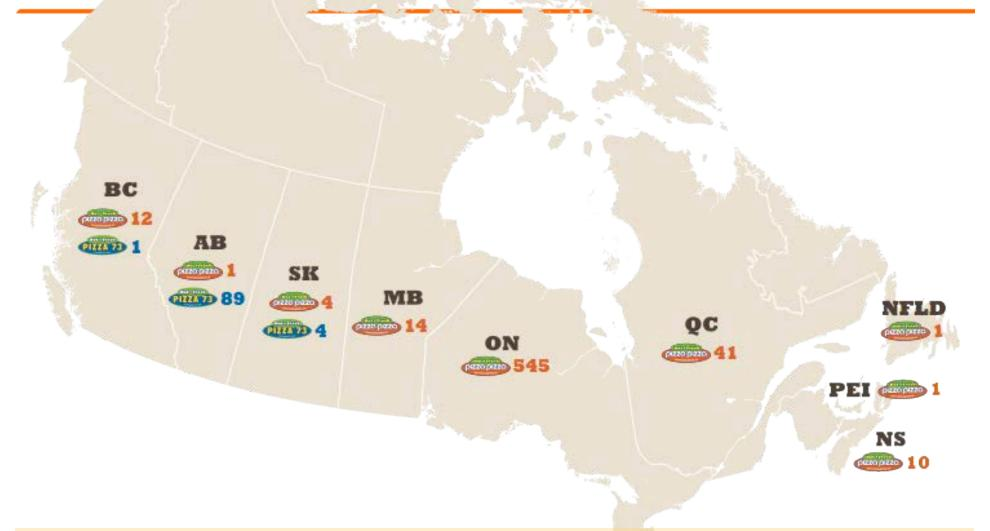
- Pizza Pizza provides restaurant operators a high level of service:
 - Centralized food distribution Volume purchasing
 - Pizza Pizza Training Centre Operator training
 - Turn-key Operation, plus Centralized Financing
 - Real estate site selection and lease renewal
 - Centralized payment of all operating expenses including rents, mortgages, and sales taxes

Number of Restaurants





Canada's #I Pizza Franchise



Building a national presence outside our core Alberta and Ontario markets.

Non-traditional Partnerships Build Brand Awareness







Partnering with major sports arenas, entertainment venues and special community events provide marketing and business opportunities.



Value-oriented Menu Offerings







Pizza Pizza is constantly reinventing its offerings to meet consumers' changing needs and desires.

Product Innovation



Technological Innovation





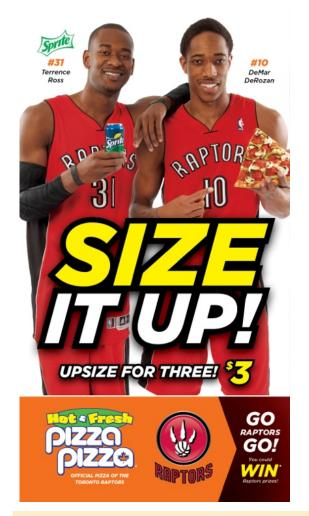
Partnering innovation with consumer convenience leads to sales growth.

Brand Recognition



Pizza Pizza is one of the most recognized brands in Canada. Our products are being featured on multiple media.

Brand Recognition





Pizza Pizza is one of the most recognized brands in Canada. Our products are being featured on multiple media.

Social Responsibility





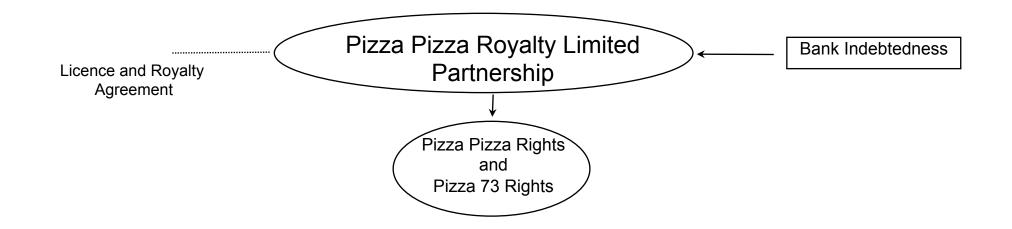


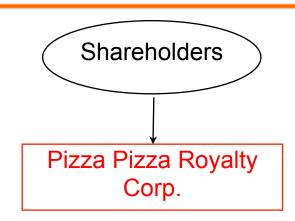


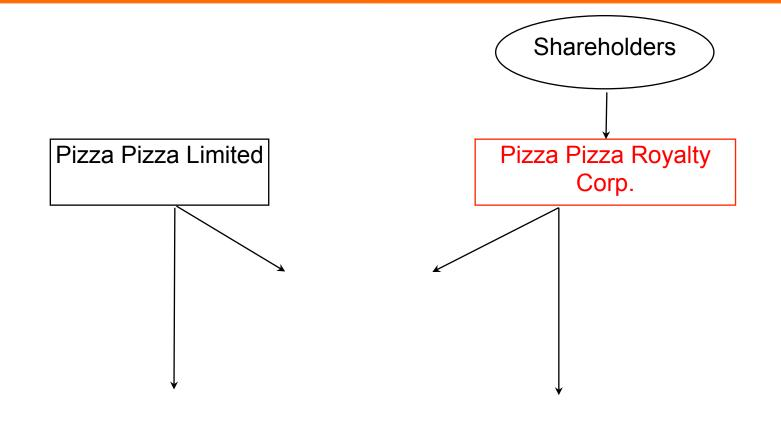


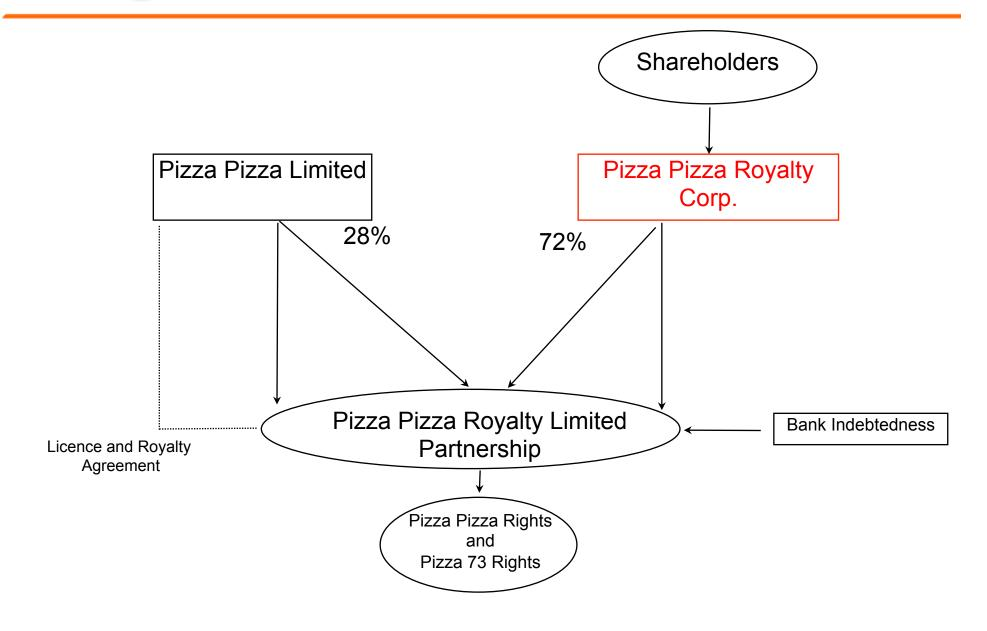
Our fundraising events have raised over \$1,300,000 for various charities including the Children's Miracle Network.











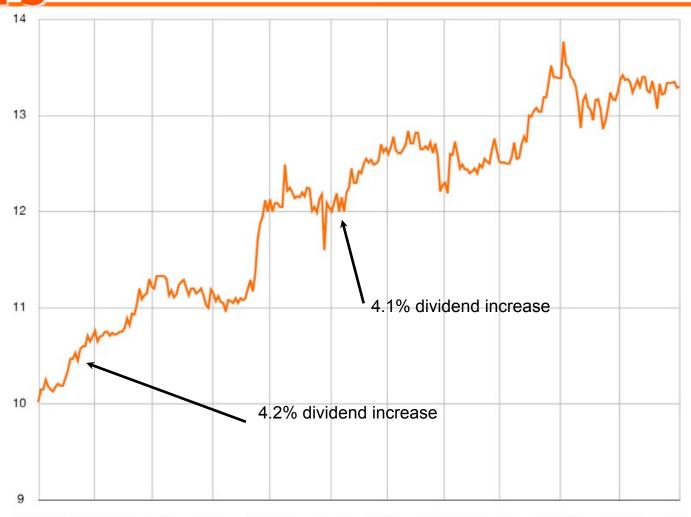
Shareholder Information

•	TSX exchange listing	PZA
•	Publicly traded shares outstanding	21,818,392
•	Fully Diluted shares	30,300,375
•	Market Capitalization	\$410M
•	Pizza Pizza Limited's ownership	28.0%
•	Current monthly dividend	\$0.0667
•	Recent trading price	\$13.60
•	Recent yield	5.9%
•	Credit facility matures Dec 2016	\$47M

2013 Performance Highlights

- Royalty Pool System sales \$491 M
- SSSG 2.1%
- Number of restaurants in Royalty Pool: 694
- \$5.1 million working capital reserve
- Adjusted earnings per share \$0.838
- Dividends per Fund share \$0.7675
- Pay-out ratio = 97%

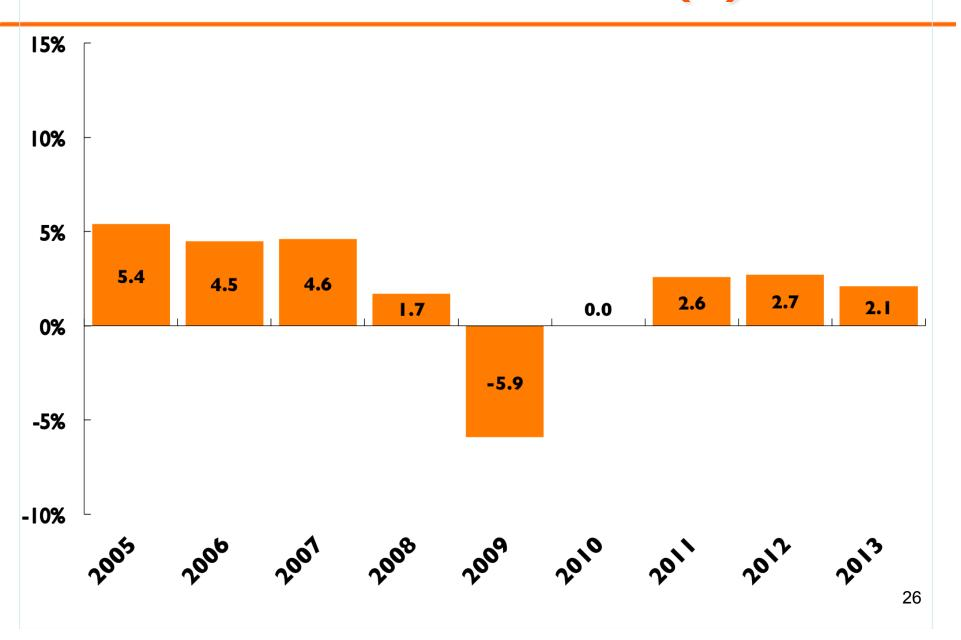
PZA Share performance 2013



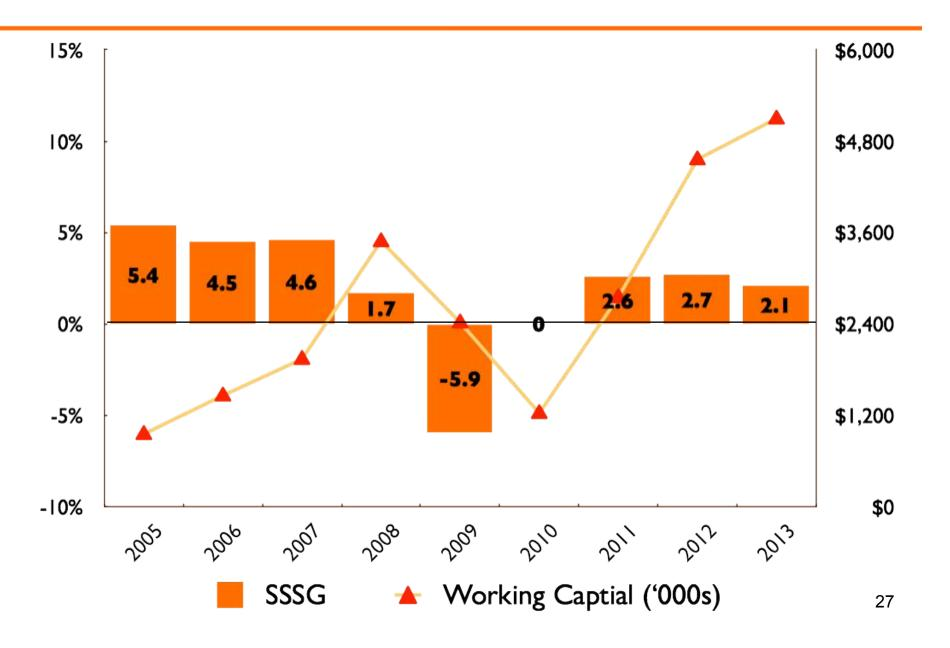
JAN 2013 FEB 2013 MAR 2013 APR 2013 MAY 2013 JUN 2013 JUL 2013 AUG 2013 SEP 2013 OCT 2013 NOV 2013 DEC 2013

PZA increased from \$10.02 to \$13.30 over 12 months as of December 31, 2013. Total return, with dividend = 40%

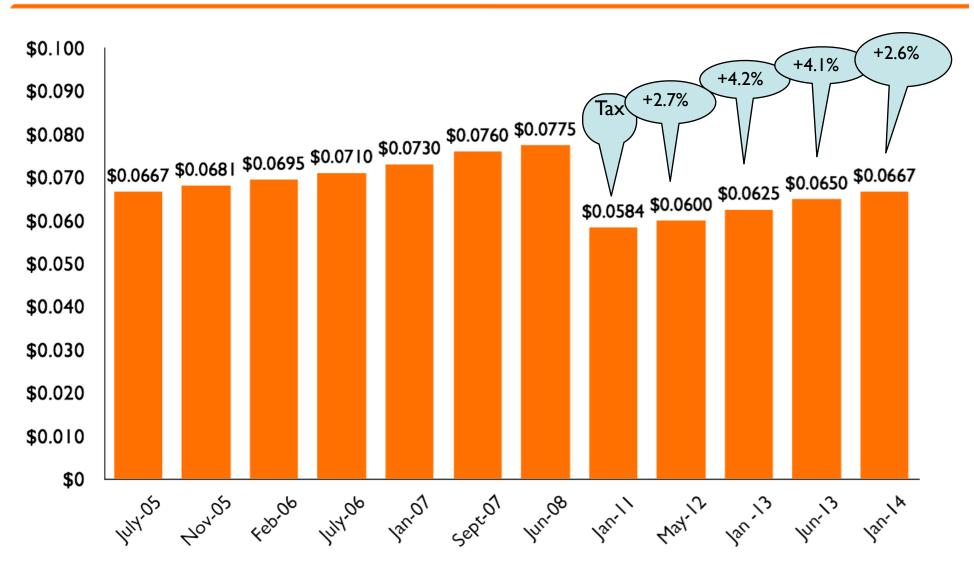
Same Store Sales Growth (%)



Cash Balance



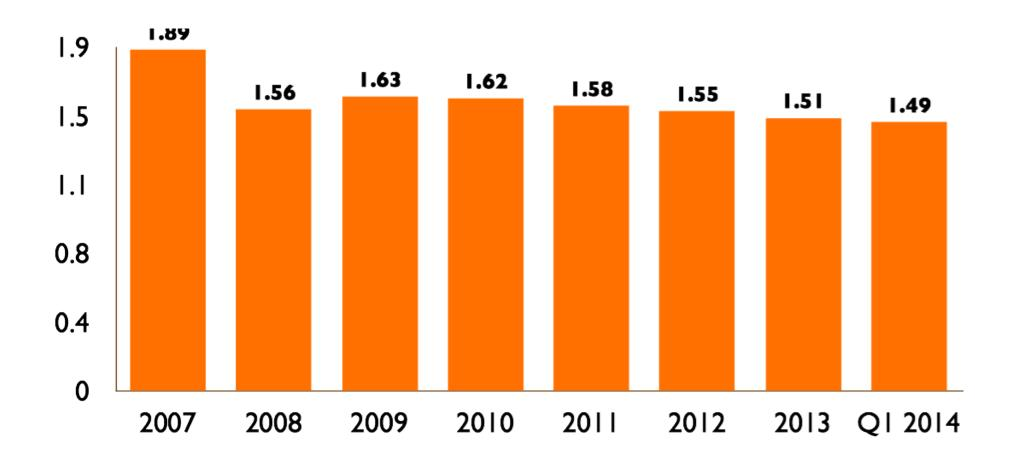
Dividends Since IPO



QI 2014 Performance Highlights

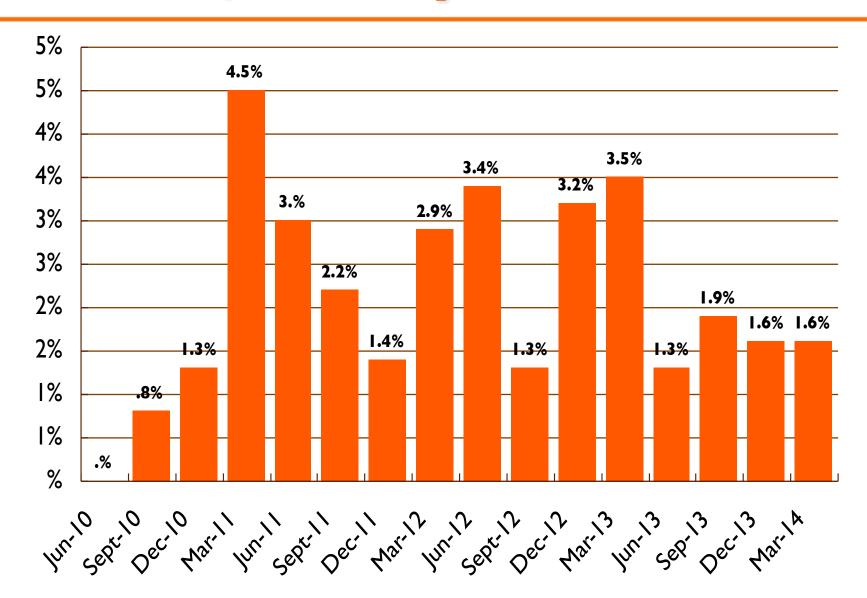
- System sales of Royalty Pool \$124 M
- SSSG 1.6%
- Adjusted earnings per share \$0.212
- Dividend per share \$0.2001
- Pay-out ratio = 100%
- Royalty Pool increased to 722 restaurants
- \$1.1 million working capital used for 2014 vend-in
- \$4.0 million working capital reserve

Credit Facility - Debt to EBITDA

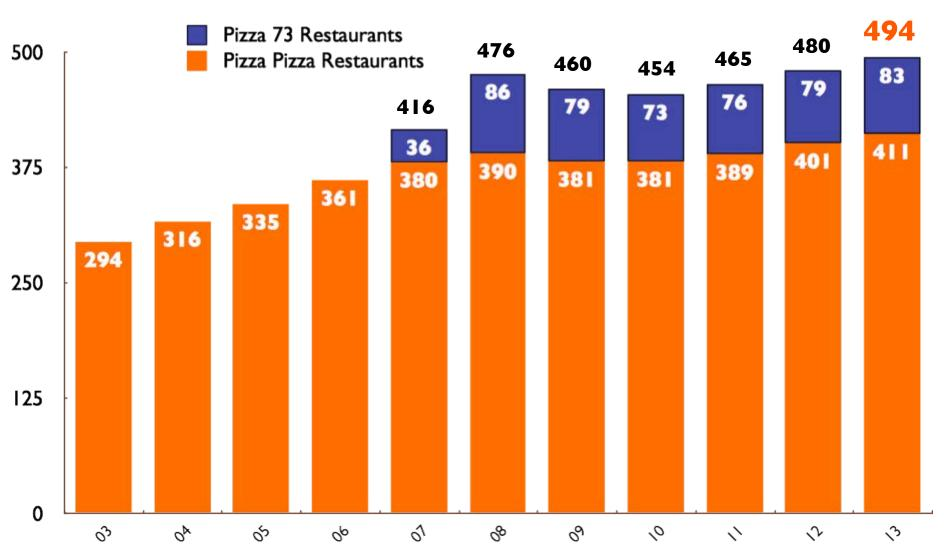


Consistent decline in Debt to EBITDA ratio on \$47M Credit Facility maturing December 2016.

SSSG - Quarterly



Pizza Pizza Limited - Annual System Sales



Conversion to a Corporation

- Benefits of Corporate structure
 - Simply the organization structure for investors
 - the story is simplified
 - Simplify financial reporting
 - more transparent
 - earnings per share now fully diluted
 - measurable to industry competitors
 - Enhanced access to capital markets if needed in the future

Advantages

- Market leading brands
- Geographic diversification
- SSSG consistency
- Cash reserve \$4.1 Million
- Royalty structure

Pizza Pizza Royalty Corp.

